

Vented Collection
RHSPETERSON co.












#### **ADDITIONAL GAS LOG STYLES**

GAS LOG STYLE	SIZES	GAS LOG STYLE	SIZES	GAS LOG STYLE	SIZES	GAS LOG STYLE SIZE	s
• Burnt Rustic Oak (HCHR)	16"- 30"	• Charred Red Oak (CHRED)	18"- 30"	• Pioneer Oak ( <b>PN</b> )	24"- 36"	Charred Angel	
<ul><li>Charred Split (CHS)</li></ul>	18"- 36"	<ul><li>Charred Northern (CHN)</li></ul>	18"- 30"	<ul><li>Charred Grizzly Oak (CHGO)</li></ul>	24"- 36"	Split Oak ( <b>CHNS</b> ) 18"- 3	0"
• Burnt Split Oak (HCHS)	18"- 30"	<ul><li>Charred Oak Stack (CHDS)</li></ul>	18"- 30"	• Charred Majestic Oak (CHMJ)	24"- 72"		
• Charred Cedar (CHCR)	18"- 30"	• Charred Royal English Oak (CHB)	18"- 42"	Charred Angel Oak (CHNA)	18"- 30"		











### **ADDITIONAL GAS LOG STYLES**

GAS LOG STYLE	SIZES	GAS LOG STYLE	SIZES	GAS LOG STYLE	SIZES	GAS LOG STYLE	SIZES
• Rustic Oak Designer ( <b>HRD</b> )	16"- 42"	• Split Oak ( <b>S</b> )	18"- 30"	• Woodland Oak ( <b>WO</b> )	18"- 30"	Royal English	
• American Oak ( <b>A0</b> )	18"- 30"	• Rugged Split Oak ( <b>RRSO</b> )	18"- 30"	• Mountain Birch ( <b>MBW</b> )	18"- 42"	Oak Designer ( <b>BD</b> )	18"- 42"
• Red Oak ( <b>RED</b> )	18"- 30"	<ul> <li>Woodstack (WS)</li> </ul>	18"- 30"	• Western Campfyre ( <b>WCF</b> )	18"- 30"		

The **Designer Series** of logs is compatible with multiple burner systems. Choose from a wide array of premium accessories to further enhance the look and feel of your Real Fyre log set. Select models are also available as See-Thru log sets.



Since originating the gas log set over 65 years ago, Real Fyre® has grown to offer the broadest selection of log sets to enhance the home, and the most innovative technologies to safeguard the environment. Through it all, the Classic Series has withstood the test of time with traditional favorites, like Golden Oak, which will always be in style.

Experience the Classic Series from Real Fyre® and experience what's new again.



Scan to see the full collection, compatible burners and accessories.



6 Styles available in multiple sizes.

Pictured above: Rugged Oak (RRO) log set with G4 burner system.









#### **ADDITIONAL GAS LOG STYLES**

GAS LOG STYLE	SIZES	GAS LOG STYLE	SIZES
• Rustic Oak (HR)	16"- 42"	• Post Oak ( <b>P0</b> )	18"- 30"

The Classic Series of logs is compatible with multiple burner systems. Choose from a wide array of premium accessories to further enhance the look and feel of your Real Fyre log set. Select models are also available as See-Thru log sets.

# **Specialty Sets**

Unique in their design and purpose, the specialty sets are crafted to meet the needs of specific fireplace types. Now, whatever the experience you hope to spark, Real Fyre can make it a reality. Experience a Specialty Set from Real Fyre and experience what's special.



Scan to see the full collections, compatible burners and accessories.

Shown: **G45-2-24A** 











### **G52 Radiant Fyre Burner System**








**G31 3-Tiered Burner System** 







**P45 Pan Burner System** 





### **Epic Burner System**




## **Contemporary Options**

Efficient design features with a stylish, modern look to enhance your fireplace. While radiating heat and flame, they create an appearance different than a traditional gas log set one which is captivating and spellbinding.



Scan to see the full collections, compatible burners and accessories.



**Fyre Spheres** 



20-pc. River Rock Fyre Stones



10-pc. River Rock **Fyre Stones** (4 Colors available)



**Fyre Glass** (**15** Colors available)



**Fyre Gems** (8 Colors available)



**Diamond Nuggets** (7 Colors available)

## **Burner Systems**

Unique in their design and purpose, the specialty sets are crafted to meet the needs of specific fireplace types. Now, whatever the experience you hope to spark.



Scan to see the full list of vented burners.



Glowing Ember Burners\* (Sizes: 12", 16/19", 18/20", 24", 30", 36", 42", 48", 60")



(Sizes: 16/19", 18/20", 24", 30", 36", 42", 48", 60")



Stainless Steel Triple T Burners\* (Sizes: 16/19", 18/20", 24", 30", 36", 42", 48", 60")



See-Thru Triple T Burners\* (Sizes: 16/19", 18/20", 24", 30", 36", 42", 48", 60")

G45-2-GL

See-Thru Triple T Glass Burners

(Sizes: 16/19", 18/20", 24", 30", 36", 42", 48", 60")



Stainless Steel See-Thru Triple T Glass Burners (Sizes: 16/19", 18/20", 24", 30", 36", 42", 48", 60")



Triple T Glass Burners Sizes: 16/19", 18/20", 24", 30", 36", 42", 48", 60"



Flame Pan Burners (Sizes: 16", 18", 20", 24", 30", 36", 42")



# Safety Valves and Control Options

Choose from a selection of manual, remote control, and Bluetooth control options to best suit your desires.



Scan to see the full list of safety valves and control options.





#### **Bluetooth Control**

Use your smart phone to control your Real Fyre gas logs! Compatible with selected Real Fyre vented ON/OFF controlled burners, the compact battery operated **Real Fyre Bluetooth Control** connects easily to your appliance...then download the app and you're ready to go. Choose oak or white birch wood chunk covers to conceal and protect the receiver in your fireplace.





#### EPK-3V(P)-TR

High Capacity, 110V Electronic Valve Kit (Compatible w/ **G4**, **G45**, & **G45-2** listed burners)



EPK-2V(P)-TR

110V Electronic Valve Kit (Compatible w/ **G4**, **G45**, & **G45-2** listed burners)



#### **EPK-2(M)(P)**

Auto. Remote Lighting Safety Pilot System (Compatible w/ **G4**, **G45**, **G45-2**, & **P** listed burners)



#### **APK-17(M)(P)**

Low Profile, Auto. Safety Pilot System (Compatible w/ **G4**, **G45**, **G45-2**, & **P** listed burners)



#### **APK-15(P)**

Auto. Safety Pilot System w/ Variable Remote (Compatible w/ **G4**, **G45**, **G45-2**, & **P** listed burners)



#### **APK-11(M)(P)**

Low Profile, Auto. Safety Pilot System (Compatible w/ **G4**, **G45**, **G45-2**, & **P** listed burners)



#### **APK-10(M)(P)**

High Capacity, Auto. Safety Pilot System (Compatible w/ **G4**, **G45**, **G45-2**, & **P** listed burners)



#### **SPK-26(P)**

Low Profile Safety Pilot System (Compatible w/ **G4**, **G45**, **G45-2**, & **P** listed burners)



#### AV-17, AV-18, & AV-30

Manual Valves



#### VR-2A (shown)

Deluxe variable flame height remote control. Thermal control temperature display.

**VR-1A** - Standard variable flame control.



#### RR-1A (shown)

Standard on/off remote control.

**RR-2A** - Deluxe on/off remote with thermostatic control.



#### WS-1

Wall switch for log set, on/off control.

### Premium Accessories

Create a cozy and elegant environment in your home with Real Fyre Gas Logs. To further enhance your hearth, select from an array of additional branches, wood chunks, acorns, and pine cones.



Scan to see the full collection of premium accessories.



**Designer Pine Cones** 



Acorns



CHA-1 Charred Accessory Kit



Wood Chips:





Wood Chip Ring



**SB-BONUS** Birch Bonus Logs



SD-BONUS Designer Bonus Logs



SS-BONUS Split Bonus Logs



BDC-4 **Charred Branches** 



**Decor Pack** 



**CS-10** Select White Sand (10 lb. bag)



LF-15 Vermiculite Granules



Lava-Fvre Granules • LF-10 - 10 lb. bag • **LF-5** - 5 lb. bag



Lava-Fyre Coals (10 lb. bag)



EB-1 **Black Embers** 

### Real Fyre® Vented Gas Log Sets Limited Warranty Highlights

All Peterson Vented Ceramic Refractory Gas Logs are warranted for as long as you own them (Lifetime). All Peterson Vented Burners are warranted for Ten (10) Years.

SPK-26 controls are covered by a Three (3) Year "ALL PARTS" warranty; the APK-17 valve is warranted for Two (2) Years. All other Peterson valves, pilots and controls are covered by a One (1) Year Limited Warranty (excluding batteries).

Real Fyre® Charred Majestic Oak (CHMJ) gas logs shown in Estate Series fireplace by Lennox on front cover Real Fyre® Woodstack (WS) gas logs (w/Wood Chip Ring, Pine Cone, & Acorns) shown in Estate Series fireplace by Lennox on back cover The Robert H. Peterson Co. reserves the right to amend product specifications without prior notice.





14724 PROCTOR AVE. CITY OF INDUSTRY, CA 91746 • WWW.REALFYRE.COM

Real Fyre® Gas Logs are accepted by national and local building codes and authorities, and are available with one or more of the following listings or certifications: CSA, RADCO, OMNI, ICC

Proud members of Hearth, Patio and Barbecue Association (HPBA), National Propane Gas Association (NPGA), and National Fireplace Institute (NFI) Advocate.







